



# **Search Voucher by Amount - 1.0**



# Alpha Automation Pvt. Ltd.

## **Head Office**

104-The Grand Apurva, Nr. Hotel Fortune Palace,

Nr. Digjam Circle, Airport Road - JAMNAGAR -Gujarat (India)

Phone No.: +91-288-2713956/57/58, 9023726215/16, 9099908115, 9825036442

Email : mail@aaplautomation.com

# **Branch Office**

Rajkot : 807-Dhanrajni Complex, Nr. Hotel Imperial Palace, Dr. Yagnik

Road, RAJKOT (Gujarat).

**Gandhidham**: 92-GMA Building, 2nd Floor, Plot No. -297, Sector-12B.

GANDHIDHAM (Gujarat)



© 2020 Alpha Automation Pvt. Ltd. All rights reserved.

Tally, Tally 9, Tally. ERP, Tally. ERP 9, Shoper, Shoper 9, Shoper POS, Shoper HO, Shoper 9 POS, Shoper 9 HO, TallyDeveloper, Tally. Server 9, Tally Developer, Tally. Developer 9, Tally. NET, Tally Development Environment, TallyPrime, TallyPrimeDeveloper, TallyPrime Server, Tally Extender, Tally Integrator, Tally Integrated Network, Tally Service Partner, TallyAcademy & Power of Simplicity are either registered trademarks or trademarks of Tally Solutions Pvt. Ltd. in India and/or other countries. All other trademarks are properties of their respective owners.

Version: Alpha Automation Pvt. Ltd. / Search Voucher by Amount / 1.0 / Nov-2020.



# <u>Search Voucher by Amount – 1.0</u>

### Introduction

This add-on facilitates the user to Search any Voucher by Amount. It gives the facility of Searching Voucher having Ledger Amount by Exact Value, Less Than, Greater than and in Between Value. This Search Amount Button is displayed in Day Book, All Voucher Register and Ledger Statement.

# **Benefits**

• It is very much useful to find any vouchers based on Ledger Amount only.

# What's New?

• Compatible with TallyPrime

# **Important!**

Take back up of your company data before activating the Add-on.

Once you try/purchase an Add-on, follow the steps below to configure the Add-on and use it.

#### Installation

- 1. Copy the TCP file in TallyPrime Folder.
- 2. Gateway of Tally → F1 (Help) → TDL & Add-on → F4 (Manage Local TDL) → Select Yes in Load TDL on Startup and give the file name of TCP File. After pressing the Enter Key will show TDL Status which should be as Loaded.

## System requirements:

No additional hardware / software infrastructure is required for executing and operation this applications module



1. Activate the Add-on.

# For TallyPrime Release 1.0

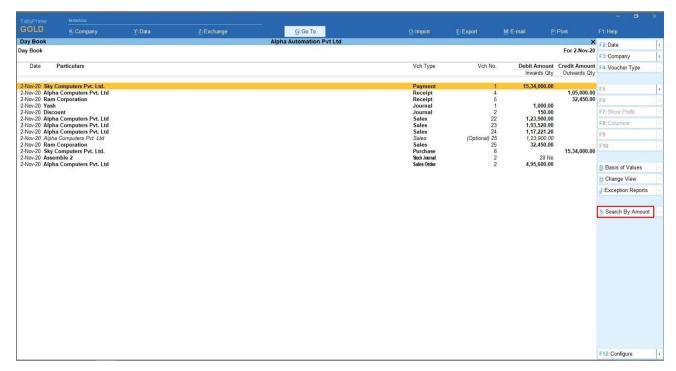
Go to Gateway of Tally → F1: Help → TDL & Add-On → F6: Add-On Features. Alternatively, you may press CTRL + ALT + T from any menu to open TDL Management report and then press F6: Add-On Features

Set "Yes" to the option "Enable Search Voucher by Amount?"

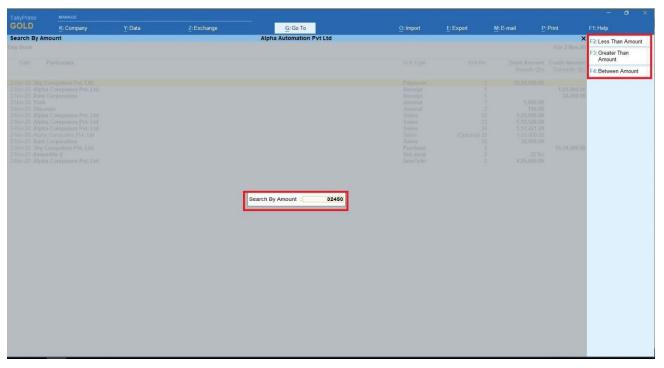
Add-On Features	
Fooble Coaseh Vousbas by Amount 2 Von	
Enable Search Voucher by Amount ? Yes	
	Accept ?
	Yes or No



1. Go to Gateway of Tally → Display → Daybook → Search Amount (Alt + S)

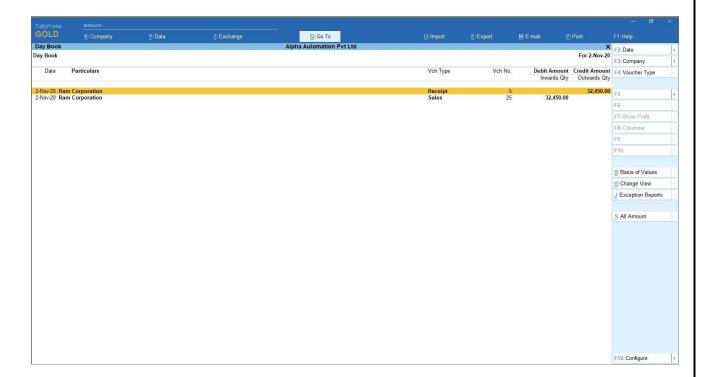


2. User can set the Amount to Search the Voucher of this Amount like Search Amount, less Than Amount, Greater Than Amount, and Between Amount



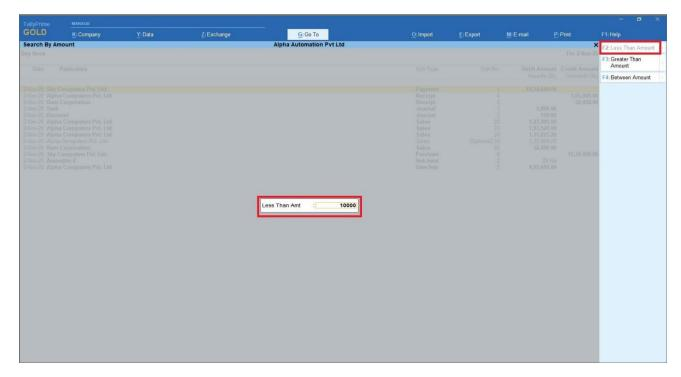


3. Search Amount wise Report is Shown Below.

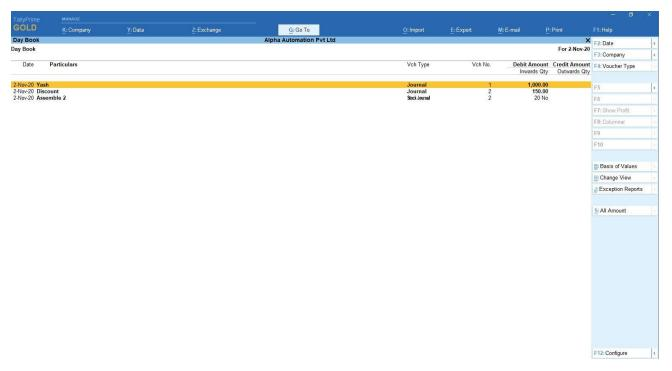




4. User can set the less than Amount to Search the Voucher of this Amount.

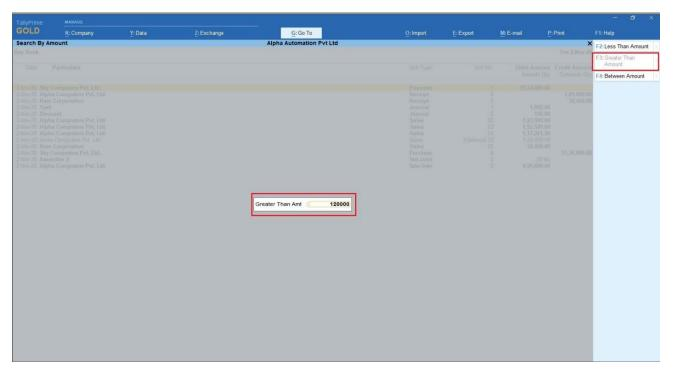


5. Less than Amount wise Vouchers Will be displayed as Shown Below.

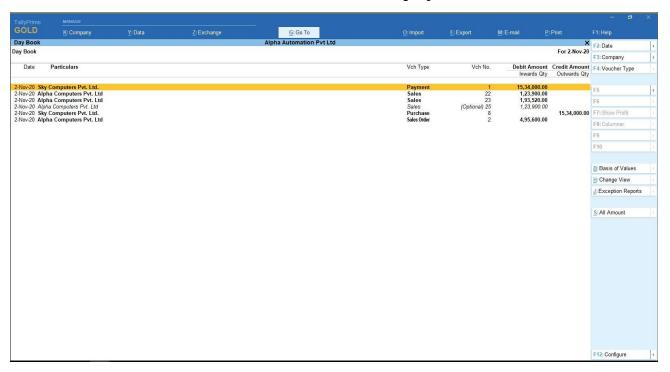




6. User can set the Greater than Amount to Search the Voucher of this Amount.

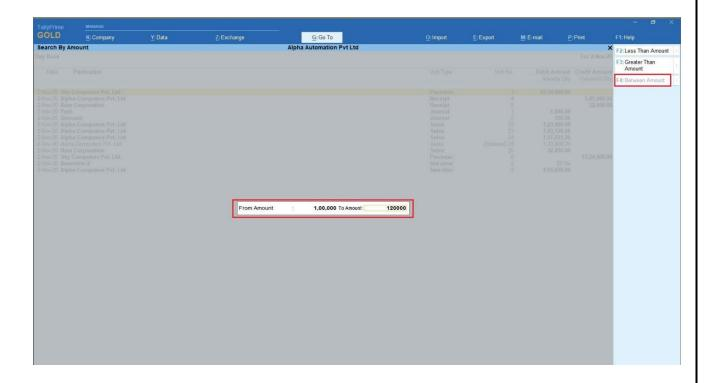


7. Greater than Amount wise Vouchers will be displayed as Shown Below.

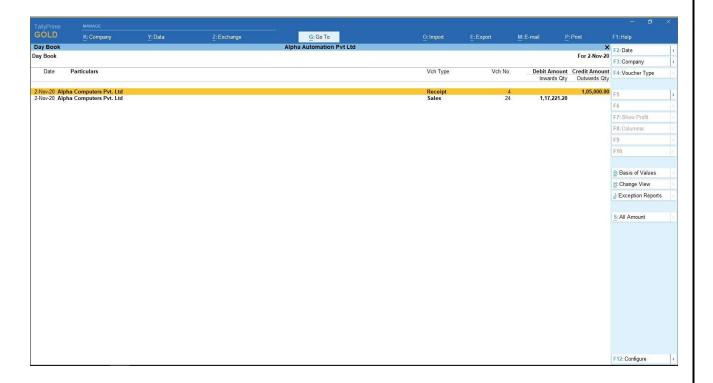




8. User Can Set the Amount to Search the Vouchers Between them.



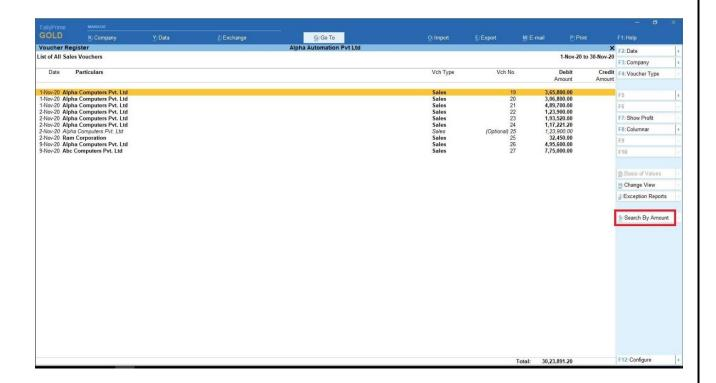
9. Between Amounts wise Vouchers will be displayed as Shown Below.



Search Voucher by amount.



# 10. Go to Gateway of Tally $\rightarrow$ Display $\rightarrow$ Account Book $\rightarrow$ Sales Register.



Note: With This Add-on User Can Also Search Amount like Sales, Purchase, Sales Order, Purchase Order, Credit Note, Debit Note, Delivery Note, Receipt Note, Payment, Receipt vouchers.



# FAQ

# Which version/release of TallyPrime does the add-on support?

This add-on will work only from TallyPrime Release 1.0 onwards.

#### How will I get support for this add-on?

For any functional support requirements please do write to us on mail@aaplautomation.com or call us at +91-288-2713956/57/58, +91-9023726215/16, 9099908115, 9825036442.

# If I need some enhancements / changes to be incorporated for the add-on, whom should I contact?

Please to write to us on <u>mail@aaplautomation.com</u> with your additional requirements and we will revert to you in 24 hours.

#### Will new features added be available to us?

We offer one year availability of all support and new features free of cost. After one year, nominal subscription cost will be applicable to you to continue to get free support and updates.

#### What will happen after one year?

There is no fixed annual charge to be payable mandatory. However if any changes are required in our Add-On to make compatible with New Release of TallyPrime then the modification Charges will be applied.

# I am using a multi-site. Can I use the same Add-on for all the sites?

No, one Add-on will work only for 1 site. You need to purchase again if you want to use the same Add-on for more sites.

# TDL Management screen shows errors with the Add-on. What do I do?

Check whether the error is because of the Add-on or because of clashes between 2 TDLs (An add-on is also a TDL). In case of clashes, disable one or more TDLs and check which TDL has the error. If the Add-on has a problem, you can report it to us.



My Tally went into educational mode after installing the add-on. What do I do? Go into Gateway of Tally  $\rightarrow$  Press F1 (Help)  $\rightarrow$  TDL & Add-on  $\rightarrow$  Press F4 and remove the Add-on from the list and Restart Tally.

Search Voucher by amount.